
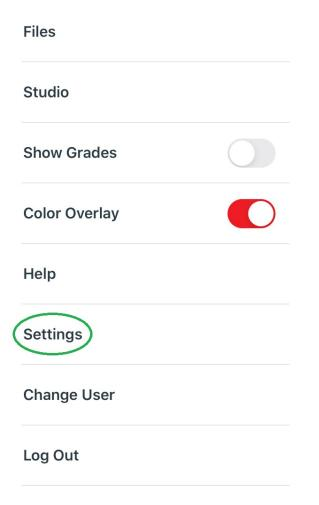
Canvas – Generate Pairing Code from Student iPad

- 1. Open Canvas Student app.
- 2. Select the three horizontal lines in top-left corner:



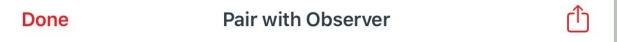
3. Select "Settings":



4. Select "Pair with Observer":

Done	Settings
Preferences	
Landing Page	Dashboard >
Email Notifications	>
Push Notifications	>
Pair with Observer	>
Subscribe to Calendar Fee	ed

5. Use the code generated to pair parent account with student account:



Share the following pairing code with an observer to allow them to connect with you. This code will expire in seven days, or after one use.



Tap to copy